

BIOREMEDIATION SCIENCE & TECHNOLOGY RESEARCH



Website: http://journal.hibiscuspublisher.com/index.php/BSTR/index

Biodegradation of Linear Alkylbenzene Sulfonates (LAS): A Mini Review

Huda Kaida¹, Mohd Arif Syed¹, Mohd Yunus Shukor¹, Ahmad Razi Othman^{2*}

¹Department of Biochemistry, Faculty of Biotechnology and Biomolecular Sciences, Universiti Putra Malaysia, UPM 43400 Serdang, Selangor, Malaysia.

²Department of Chemical and Process Engineering, Faculty of Engineering and Built Environment, 43600 UKM Bangi, Selangor, Malaysia.

*Corresponding author: Dr. Ahmad Razi Othman Department of Chemical and Process Engineering, Faculty of Engineering and Built Environment, 43600 UKM Bangi, Selangor, Malaysia. Email: ahmadrazi@ukm.edu.my

HISTORY

Received: 4th May 2021 Received in revised form: 17th June 2021 Accepted: 23rd July 2021

KEYWORDS

anionic surfactants Linear Alkylbenzene Sulfonates (LAS) synthetic detergents biodegradation bioremediation

ABSTRACT

The most common anionic surfactants in the formulation of detergents are Linear Alkylbenzene Sulfonates (LAS), with an anionic sulfonate head group and a hydrophobic alkylbenzene tail group. The two primary synthetic detergents, together with sodium laureth sulphate, have been around for quite some time and may be found in many personal-care items such as shampoos, soaps, toothpaste, and laundry detergent. LAS is a relatively recalcitrant compound and not easily biodegraded. It is a major source of environmental contamination. Bioremediation can potentially give a significantly higher removal efficiency than standard physicochemical techniques. This review aims to compile information on the toxicity, biodegradation and assimilatory pathway of this class of compound. One of the challenges in the bioremediation of this class of compound is that there have been limited SDBS-degrading bacteria isolated and characterized to date and further work in the field of bioremediation should focus on the isolation of more degraders and carrying out further trials with micro-and mesocosms.

INTRODUCTION

In the case of synthetic detergents, anionic surfactants are the most often utilised and employed the most as additives in all of the components. Surfactants are extensively used in soaps and detergents as active components, and as such, shampoos and dishwashing solutions may be considered personal care products [1,2]. For many industrial applications, a major role is played by plastic and polymer particles in food, medicines, and the recovery of oil [3,4]. In the 1930s, alkylbenzene sulfonates were initially formed as branched alkylbenzene sulfonates (BAS). Many of them were replaced by linear alkylbenzene sulfonates (LAS) in the 1960s, due to environmental concerns.

Since the early 1980s, the manufacturing of this commodity has grown to approximately 3.5 million tonnes, making them the most manufactured anionic product. BAS initially appeared on the market in the early 1930s but experienced considerable development from the late 1940s forward. In early literature, BAS formulation or syndets (synthetic detergent) were often used as synthetic detergents [5-14]. The Friedel-Crafts

alkylation of benzene with propylene tetramer followed by sulfonation was what they had planned. Propylene tetramer is a catch-all word that may be used to describe a complex combination of chemicals produced via the oligomerization of propene. While conventional soaps provided little resistance to hard water, BAS gave more resistance to it, plus improved frothing. As a result, this process was not completely biodegradable. In places such as lakes, rivers, and coastlines, where effluent is discharged, BAS was extensively criticised for causing huge stretches of stable foam to develop. Linear alkylbenzene sulfonates, which mostly superseded BAS, began to be phased out in detergent products in the 1960s (LAS). Where fast biodegradability is less essential, it is nevertheless important in some agricultural and commercial processes, where rapid biodegradation is required [5,15-20].

Anionic surfactants, including the most significant of them, linear alkylbenzene sulfonates, are extensively employed in their production. More than 40% of all surfactants used are LAS. Anionic surfactants, because of their widespread usage globally, are likely to enter water and land resources [21]. Surfactants are

found in natural ecosystems in two ways: either wastewater flows cause surfactants to emerge (e.g. laundry detergent), or a direct application causes surfactants to be formed (for example, agricultural chemical sprays) [22,23]. These elements contribute greatly to the natural environment, where they are ultimately released into the rivers and the soil [24].

The most often utilised biodegradation technique for wastewater removal is surfactant dewatering [25,26]. It takes microorganisms thousands of years to break down detergent in nature. The need for alternative methods of water clean-up is on the rise, but researchers are becoming more interested in the utilisation of microbial degradation ability. Bacteria, which are both natural and sewage-related, are primary agents of surfactant biodegradation [23,27–29]. Biological degradation is environmentally friendly and cheap. Using bacterial communities to degrade Sodium Dodecylbenzene Sulfonate with greater efficiency [30,31] is one of the bioremediation techniques in the biological clean-up of industrial wastewater.

Sodium Dodecylbenzene Sulfonate

LAS is a category of xenobiotic chemicals that either has sulfonated or ester sulphate groups [32,33]. A linear alkyl chain (10-14 carbon atoms), a benzene ring, and a sulfonated group are present in commercial LAS (**Fig. 1**). Mixtures of various alkyl chain lengths (C10 to C13 or C14) and different phenyl positional isomers of 2 to 5-phenole (i.e., 2 to 5-phenyl-phenyl) are made by controlling the proportion of different starting materials and reaction conditions, and then the mixture is aromatized with a sulfonated para position with a linear alkyl chain and attached to an aromatic ring anywhere except for the terminal carbons (i.e., 1-phenyl) [34–37].

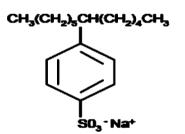


Fig. 1. Structure of Sodium Dodecylbenzene Sulfonate (DBS).

Properties of Sodium Dodecylbenzene Sulfonate (DBS)

Sodium Dodecylbenzene Sulfonate is a white or light yellow flake and melts at >300°C. The important characteristic of DBS is their solubility in water. This molecule is characterized by having a hydrophilic head and a hydrophobic tail [1] facilitates the solubilization of hydrophobic substances in the water of 5-10 mg/ml at 20°C. This molecule is stable under ordinary conditions. Besides that, DBS is also a nonvolatile compound produced by sulfonation.

Sodium Dodecylbenzene Sulfonate (DBS) in industry

Over 30 years, about 2.8 million tonnes of sodium dodecylbenzene sulfonate (or DBS) were utilised [38]. It is commonly used as additives in various industrial utilities, like in the cosmetics industry, as well as to make household primary cleaning agents such as laundry powders, laundry liquids, dishwashing liquids, and other household cleaners at concentrations of up to 25% in consumer products while as much as 30% in commercial products.

Toxicity of Sodium Dodecylbenzene Sulfonate

For Sodium Dodecylbenzenesulfonate, the oral LD₅₀ in rats was 1.26 g per kg. When rats were administered oral dosages of 1000 ppm SDDBS in water, no substantial toxic effects were detected. Dermal applications of 10% SDDBS to abraded skin caused no systemic toxicity in rabbits, although significant irritation at the site of application was noted. A formulation containing 15% SDDBS for 22 weeks was given in rats at 2.5–5.0 ml/kg/day [39]. Moderate necrosis of the intestinal mucosa, with hemosiderosis of the spleen, kidneys, and liver were seen. No lesions were found in rats given 0.5 ml/kg/day [40]. The findings of tests employing SDDBS to induce mutations were negative. LAS and TEA-DDBS and oral SDDBS and LAS dermal carcinogenicity tests produced negative results. According to the findings provided in determined this study, it is that Sodium Dodecylbenzenesulfonate, is safe in the current practices of use as cosmetic components [41].

Commercial surfactants are mostly manufactured organic chemicals and are thus classified as xenobiotics. surfactants are xenobiotics that contribute substantially to the pollutant profile of sewage and wastewater treatment plants, as well as wastewater treatment plant effluents. Surfactants are safe and non-toxic, however new research shows that some synthetic surfactants and their breakdown products may have potentially dangerous impacts on human health and the environment.

There is worry about severe environmental impacts because of the high amount of DBS. Re-mobilization of organic contaminants, suppression of biological processes, and toxic effects on organisms [23]. In addition to potentially being toxic to aquatic vertebrates and invertebrates, excessive use of these surfactants may also disrupt the hormonal systems of aquatic organisms, leading to ecosystem alterations [42]. One of the most prevalent contamination sources of a receiving water body is domestic and industrial wastewater.

Treatment of waste product containing DBS

After the usage of DBS, the waste product is disposed of and is sent to wastewater treatment facilities that may be filtered and cleaned to prepare for reuse (WWTP). Studies have shown that DBS removal in wastewater treatment is done via physical, chemical, and biological mechanisms. In the vast majority of activated sludge systems, microbial degradation is the primary pathway for LAS removal, resulting in a decrease in LAS overall. A combination of fuel oil and anionic surfactants is found in garages and car washes' wastewater. It may be possible to recycle polluted water in such cases (for example, for vehicle washing) and effluent from decontamination facilities may decrease the environmental pollution. Bio-augmentation methods may be utilised as effective approaches in the biological cleaning of industrial effluent [43,44].

Principles of bioremediation

Bioremediation methods may be utilised as effective remedies for the treatment of harmful or inexpensive industrial effluent. A definition of bioremediation is that it is a biological degradation process where organic waste is de-contaminated to concentrations below regulatory standards. This method seeks to accelerate the natural deterioration processes by eliminating environmental degradation factors. This may be either that the microbe is native to a polluted region, or that it was introduced to the polluted location.

As part of the microbe's metabolic activities, contaminated chemicals are converted. To boost the current microbial population at a polluted site, one would use bio-augmentation, which entails the adding of microorganisms to the site [45].

When the culture is sourced, and the temperature is high, the rate of biodegradation increases [46]. Genetically enhanced cultures, for example, are introduced via the technique of bioaugmentation because of the slow rate of destruction by indigenous bacteria. This may potentially create issues such as an inability to touch substances to be destroyed, or the attraction of laboratory-grown microbes as food for predators. The procedure must work because the microbe has to have enzymatic activity and be able to convert the pollutant into innocuous by-products. In order for bioremediation to be effective, the environment needs to provide both an abundance of microbial life and favourable conditions to promote microbial growth and activity.

As a result, implementation of bioremediation usually requires some adjustment of environmental factors to help microbes grow and degrade more quickly. Many types of pollution may be handled on-site, making the procedures less expensive than incineration and possibly decreasing danger to clean-up workers or even increasing it if there is a transport incident. The public would find it more tolerable because of bioremediation, which is based on natural attenuation. On the other hand, the disadvantages of bioremediation are a relatively slow reaction process and the failure of achieving the desired end-points [47]. Also, some metabolic products may be harmful and toxic to other organisms.

Biodegradation of Sodium Dodecylbenzene Sulfonate by microorganisms

Because microorganisms in the environment perform biodegradation and pollution clearance, they are involved in the degradation and removal of hazardous and non-toxic contaminants. Thus, biodegradation is the natural process of breaking down organic compounds (for example, materials containing carbon) into simpler chemical units by microorganisms. The term 'biodegradable' describes a chemical that may be broken down in this manner. Surfactants that act on the surface, including emulsifiers, are more often known as surfactants. Biodegradation of detergents begins as soon as unclean laundry water with excessive foam produced by these chemicals is flushed down the drain with extra detergent.

Because of biodegradation, surfactants are readily biodegradable and, as a result, present low environmental concentrations [23]. One molecule's surfactant characteristics may be compromised and it will lose these qualities, including its capacity to foam. This causes the main degradation to proceed further breakdown of the molecules (sulfophenyl carboxylates). Carbon dioxide, water, bacterial biomass, and mineral salts all play a significant role in the ecosystem (ultimate degradation). Under some conditions, mineralization may mean the culmination of biodegradation.

One of the most often occurring disposal methods for LAS from contaminated environments is microbial biodegradation [28,48,49]. Enzymatic reactions of different bacterial groups take place at the same time. To combat anionic surfactants, microbes will breakdown them at a very slow pace in nature. Carbon source DBS is being consumed by microorganisms that are capable of using it for nourishment, while at the same time DBS is being destroyed. So, to maintain accuracy in determining the concentration of anionic surfactants, as well as to make it fast and easy to monitor their biodegradation over time, it is essential to know the actual concentration and to have accurate processes in place. Methylene blue is used to evaluate the surface agents in aqueous samples using spectrophotometry [50]. The ionic pair formed between the anionic surfactants, AS, and the methylene blue, MB, is used to evaluate the biodegradation of LAS. During the degradation process, an anionic surfactant level was found to determine the biodegradation profiles. The count of heterotrophic bacteria (CFU/ml) must be determined throughout these biodegradation tests.

Compared to SDBS, its sister compound SDS is easier degraded and numerous degrading bacteria have been isolated [51–56]. SDBS degradation as a sole carbon source is the ultimate tool for the degradation of this recalcitrant detergent. Very few microorganisms can do this. A bacterial strain, called WZR-A, was discovered from polluted river water, and it was shown to be able to use sodium dodecylbenzene sulfonate (SDBS) as the only carbon and energy source for growth. Based on the physical and physiological characteristics, strain *Ochrobactrum anthropi* was identified as the cause of the outbreak. To achieve maximum growth and SDBS degradation, the optimal pH and temperature are 7.0 and 30 degrees C, respectively.

When the concentration was less than 400 mg/L, the degradation rate of SDBS was 80% or higher. Proteins were found to vary in the total cell protein composition of the strain following SDBS induction. In the experiment with the enzyme distribution, the distribution of SDBS degradation was shown to be intracellular in the bacteria. The findings revealed that the strain of interest could use wider spectrum substrates via aromatic ring cracking of SDBS, as shown by the characterisation of degradation substrates and activity of relative catabolic enzymes in crude extracts. The genes involved in SDBS breakdown were discovered to be localised on the plasmid using the plasmid isolation and curing method [57].

Other SDBS-degrading bacteria requires supplementation with easily assimilable carbon sources. For instance, the consortium bacteria consisting of *Pantoea agglomerans* and *Acinetobacter calcoaceticus* were able to break down SDBS and sodium dodecyl sulphate (SDS). While growing in nutrient broth medium, the development of this consortium at 30 °C, pH 8.5, and 250 rpm resulted in the degradation and production of high biomass using the two surfactants. While just 60% of the SDBS biomass could be degraded under similar growing circumstances, the full breakdown of the SDS biomass was accomplished in 120 hours. Additional feeding of the mixed culture provided for the complete breakdown of LAS. Additionally, nitrogen nutrition addition has improved the SDBS biodegradation rate from 60% to 90%. Adding carbon and nitrogen nutrients to the mixed culture adversely affected the SDS degradation induction [58].

Sodium Dodecylbenzene Sulfonate degradative pathways

Most experts consider LAS to be biodegradable surfactants. certain effluent from wastewater treatment utilising aerobic methods has been shown to have very high biodegradation values [59]. The first step in the LAS biodegradation pathway involves the production of oxygen at the very end of the alkyl chain, followed by a shortening of the alkyl chain (β -oxidation) and aromatic ring breakage (desulfonation) [48]. Sulfophenyl carboxylate is an intermediate in this route. LAS biodegradation is preferred in aerobic than anaerobic environments [60,61].

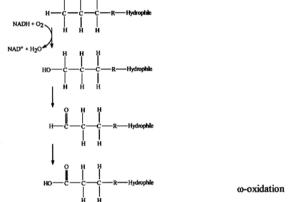
When LAS breaks down, the straight alkyl chain is degraded, the sulfonate group is degraded, and the benzene ring is consumed [62,63]. When the terminal methyl group is oxidised (ω -oxidation), alcohol is formed and an aldehyde, which leads to the formation of a carboxylic acid (see figure 4). Enzymecatalyzed processes (e.g. in alcoholic fermentation) include two dehydrogenases and an alkane monooxygenase. After carboxylic acid has been β -oxidized, the carbonyl carbon fragment enters the tricarboxylic acid cycle, which is subsequently followed by two carbon fragments β-oxidation and acetyl-CoA production. This occurs when a branched alkyl chain cannot undergo β-oxidation by microorganisms, and a side chain methyl group or a gem dimethyl-branched chain must be destroyed by loss of one carbon atom at a time (α -oxidation). In the degradation of LAS, the sulfonated component is lost [62]. Based on the current three following mechanisms, three methods for desulfonation of aromatic ring degradation products have been suggested.

Hydroxyative desulfonation:

 $ROH + 2H + SO_3^{2-}$ (i) $RSO_3H + H_2O$ Monooxygenase catalysis under acidic conditions: $ROH + H_2O + SO_3^{2-} + 2NAD^+$ $RSO_3H + O_2 + 2NADH$ (ii) Reductive desulfonation: (iii)

$$RSO_3H + NADH + H^+$$

 $RH + NAD^+ + H_2SO_4$



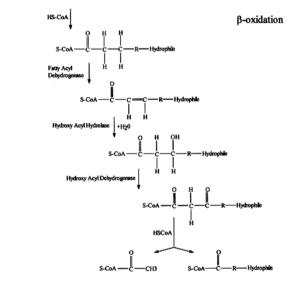


Fig. 2. The reaction pathways of ω - and β -oxidation of the alkyl chain during surfactant degradation [65].

The break-down product of LAS is sulfite that may be oxidised into the environment to sulphate. LAS removal of both alkyl and sulfonate leaves either benzoic and phenylacetic acids. Phenyl acid microbial oxidation may lead to fumaric, acetoacitic acids, and catechol benzene [62]. The pace and degree of individual LAS molar degradation relied on the length of the alkyl chain and the sulphophenyl composition in the molar [48]. For the longest alkyl chain LAS and for the LAS isomers with the mid-alkyl chain, degradation rates were quicker. the sulphophenyl group was slower. The decline of alkylic chain and lack of capacity to cleave the sulfone aromatic ring of LAS are

typically confined to single bacterial strains [64]. In addition, full biodegradation indicates that the bacterial consortium which has been created has all enzymes necessary for the metabolic breakdown (Fig. 2) of these structurally diverse surfactants [23].

CONCLUSION

SDBS is a relatively recalcitrant LAS and is ubiquitous environmental pollution. It is one of the highly utilized synthetic surfactants, where bioremediation presents a much better removal method compared to physicochemical methods. The primary disposal method for LAS from the contaminated environment is the microbial biodegradation route. In addition, bacterial community's breakdown DBS with higher efficiency; use it as their only carbon source at concentrations that are frequently quite high in terms of energy in the environment, supporting its development which is less dangerous and costefficient. Unfortunately, not many SDBS-degrading bacteria have been isolated and future remediation works should concentrate on the isolation of more degraders and more microand mesocosm works should be carried out.

REFERENCES

- 1. Jeřábková H, Králová B, Náhlík J. Biofilm of Pseudomonas C12B on glass support as catalytic agent for continuous SDS removal. Int Biodeterior Biodegrad. 1999 Dec 1;44(4):233-41.
- 2. K U, T P. Evaluation of biosurfactants for crude oil contaminated soil washing. Chemosphere. 2004;57(9):1139-50.
- 3. Mulligan CN, Yong RN, Gibbs BF. Surfactant-enhanced remediation of contaminated soil: a review. Eng Geol. 2001 Jun 1:60(1-4):371-80.
- Deshpande S, Shiau BJ, Wade D, Sabatini DA, Harwell JH. 4 Surfactant selection for enhancing ex situ soil washing. Water Res. 1999 Feb 1;33(2):351-60.
- 5. Icgen B, Salik SB, Goksu L, Ulusoy H, Yilmaz F. Higher alkyl sulfatase activity required by microbial inhabitants to remove anionic surfactants in the contaminated surface waters. Water Sci Technol J Int Assoc Water Pollut Res. 2017 Nov;76(9-10):2357-66
- Masdor N, Abd Shukor MS, Khan A, Bin Halmi MIE, Abdullah 6. SRS, Shamaan NA, et al. Isolation and characterization of a molybdenum-reducing and SDS- degrading Klebsiella oxytoca strain Aft-7 and its bioremediation application in the environment. Biodiversitas. 2015;16(2):238-46.
- 7. George AL. Seasonal factors affecting surfactant biodegradation in Antarctic coastal waters: Comparison of a polluted and pristine site. Mar Environ Res. 2002;53(4):403-15.
- 8. Ambily PS, Jisha MS. Biodegradation of anionic surfactant, sodium dodecyl sulphate by Pseudomonas aeruginosa MTCC 10311. J Environ Biol. 2012;33(4):717-20.
- 9 Könnecker G, Regelmann J, Belanger S, Gamon K, Sedlak R. Environmental properties and aquatic hazard assessment of anionic surfactants: Physico-chemical, environmental fate and ecotoxicity properties. Ecotoxicol Environ Saf. 2011 Sep 1;74(6):1445-60.
- 10. Karray F, Mezghani M, Mhiri N, Djelassi B, Sayadi S. Scale-down studies of membrane bioreactor degrading anionic surfactants wastewater: Isolation of new anionic-surfactant degrading bacteria. Int Biodeterior Biodegrad. 2016;114:14-23.
- 11. Kamal S, Kamal A, Shahzad T, Rehman S, Azeem M, Bibi I. Potential of kaolinite as adsorbent to remove anionic surfactant from simulated industrial wastewater. Desalination Water Treat. 2017;88:85-92.
- Osadebe AU, Onyiliogwu CA, Suleiman BM, Okpokwasili GC. 12. Microbial degradation of anionic surfactants from laundry detergents commonly discharged into a riverine ecosystem. J Appl Life Sci Int. 2018 Apr 3;1-11.
- Gomaa A. Biodegradation of anionic surfactants (sds) by bacteria isolated from waste water in Taif governate. Annu Res Rev Biol. 2018 May 4;26(4):1-13.

- Cserháti T, Forgács E, Oros G. Biological activity and environmental impact of anionic surfactants. Environ Int. 2002;28(5):337–48.
- 15. Abboud MM, Khleifat KM, Batarseh M, Tarawneh KA, Al-Mustafa A, Al-Madadhah M. Different optimization conditions required for enhancing the biodegradation of linear alkylbenzosulfonate and sodium dodecyl sulfate surfactants by novel consortium of Acinetobacter calcoaceticus and Pantoea agglomerans. Enzyme Microb Technol. 2007 Sep 3;41(4):432–9.
- Abd-Allah AMA, Srorr T. Biodegradation of anionic surfactants in the presence of organic contaminants. Water Res. 1998;32(3):944– 7.
- Scott MJ, Jones MN. The biodegradation of surfactants in the environment. Biochim Biophys Acta - Biomembr. 2000;1508(1– 2):235–51.
- Paulo AMS, Plugge CM, García-Encina PA, Stams AJM. Anaerobic degradation of sodium dodecyl sulfate (SDS) by denitrifying bacteria. Int Biodeterior Biodegrad. 2013;84:14–20.
- Halmi MIE, Hussin WSW, Aqlima A, Syed MA, Ruberto L, MacCormack WP, et al. Characterization of a sodium dodecyl sulphate-degrading *Pseudomonas* sp. strain DRY15 from Antarctic soil. J Environ Biol. 2013;34(6):1077–82.
- Hosseini F, Malekzadeh F, Amirmozafari N, Ghaemi N. Biodegradation of anionic surfactants by isolated bacteria from activated sludge. Int J Environ Sci Technol. 2007;4(1):127–32.
- Schulz S, Dong W, Groth U, Cook AM. Enantiomeric degradation of 2-(4-sulfophenyl)butyrate via 4- sulfocatechol in Delftia acidovorans SPB1. Appl Environ Microbiol. 2000 May;66(5):1905–10.
- JR M, SA O, GF W, WA H, NJ R. SDS-degrading bacteria attach to riverine sediment in response to the surfactant or its primary biodegradation product dodecan-1-ol. Microbiol Read Engl. 1994;140 (Pt 11)(11):2999–3006.
- Ginkel CG van. Complete degradation of xenobiotic surfactants by consortia of aerobic microorganisms. Biodegrad 1996 72. 1996;7(2):151–64.
- McEvoy J, Giger W. Accumulation of linear alkylbenzenesulphonate surfactants in sewage sludges. Naturwissenschaften 1985 728. 1985 Aug;72(8):429–31.
- Scott MJ, Jones MN. The biodegradation of surfactants in the environment. Biochim Biophys Acta BBA - Biomembr. 2000 Nov 23;1508(1-2):235-51.
- Torres LG, Orantes JL, Iturbe R. Biodegradation of Two Nonionic Surfactants Used for In Situ Flushing of Oil-Contaminated Soils. Tenside Surfactants Deterg. 2006 Nov 1;43(5):251–5.
- MA K. Riding the sulfur cycle--metabolism of sulfonates and sulfate esters in gram-negative bacteria. FEMS Microbiol Rev. 2000 Apr;24(2):135–75.
- Sigoillot JC, Nguyen MH. Complete oxidation of linear alkylbenzene sulfonate by bacterial communities selected from coastal seawater. Appl Environ Microbiol. 1992;58(4):1308.
- Yadav JS, Lawrence DL, Nuck BA, Federle TW, Reddy CA. Biotransformation of linear alkylbenzene sulfonate (LAS) by Phanerochaete chrysosporium: oxidation of alkyl side-chain. Biodegrad 2001 126. 2001;12(6):443–53.
- Vidali M. Bioremediation. An overview. Pure Appl Chem. 2001 Jul 1;73(7):1163–72.
- King RB, Sheldon JK, Long GM. Practical Environmental Bioremediation: The Field Guide, Second Edition. 2 edition. Boca Raton: CRC Press; 1997. 208 p.
- 32. Linfield WM. Anionic surfactants. Marcel Dekker; 1976. 674 p.
- D.R. Karsa. Industrial Applications of Surfactants IV (Special Publications) (9788123904948): Karsa, D.R.: Books. 1st ed. D.R. Karsa, editor. Royal Society of Chemistry; 1999.
- Arvand M, Bozorgzadeh E, Shariati S, Zanjanchi MA. Trace determination of linear alkylbenzene sulfonates using ionic liquid based ultrasound-assisted dispersive liquid–liquid microextraction and response surface methodology. Anal Methods. 2012 Jul 26;4(8):2272–7.
- Zondlo MM. Final Report on the Safety Assessment of Sodium Dodecylbenzenesulfonate/TEA-Dodecylbenzenesulfonate/Sodium Decylbenzenesulfonate. J Am Coll Toxicol. 1993 May 1;12(3):279–309.

- Tiba S. Studies on the acute and chronic toxicity of linear alkylbenzene sulfonate. Shokuhim Eisegaku Zasshi. 1972;13(6):509–16.
- Gledhill WE. Linear Alkylbenzene Sulfonate: Biodegradation and Aquatic Interactions. Adv Appl Microbiol. 1974;17(C):265–93.
- Ying GG. Fate, behavior and effects of surfactants and their degradation products in the environment. Environ Int. 2006 Apr 1;32(3):417–31.
- Tiba S. Studies on the Acute and Chronic Toxicity of Linear Alkylbenzene Sulfonate. J Food Hyg Soc Jpn Shokuhin Eiseigaku Zasshi. 1972;13:509–16.
- 40. Sweet, V D. Registry of Toxic Effects of Chemical Substances (RTECS), 1985-86 edition: User's Guide, Volumes 1, 2, 3, 3a, 4 and 5. 1987.
- Zondlo MM. Final Report on the Safety Assessment of Sodium Dodecylbenzenesulfonate/TEA-Dodecylbenzenesulfonate/ Sodium Decylbenzenesulfonate. J Am Coll Toxicol. 1993;12(3):279–309.
- Ikehata K, El-Din MG. Degradation of Recalcitrant Surfactants in Wastewater by Ozonation and Advanced Oxidation Processes: A Review. http://dx.doi.org/101080/01919510490482160. 2010;26(4):327–43.
- R M, F S. Low-temperature bioremediation of a waste water contaminated with anionic surfactants and fuel oil. Appl Microbiol Biotechnol. 1998;49(4):482–6.
- A K, T Z, L O, RF T. Microbial biodegradation of organic wastes containing surfactants in a continuous-flow reactor. J Ind Microbiol Biotechnol. 1997;18(4):235–40.
- Venosa AD, Zhu X. Biodegradation of Crude Oil Contaminating Marine Shorelines and Freshwater Wetlands. Spill Sci Technol Bull. 2003 Apr 1;8(2):163–78.
- Terzić S, Hršak D, Ahel M. Primary biodegradation kinetics of linear alkylbenzene sulphonates in estuarine waters. Water Res. 1992 May 1;26(5):585–91.
- 47. Ajay Singh, Owen P. Ward. Applied Bioremediation and Phytoremediation. Singh A, Ward OP, editors. 2004;1.
- R.D. Swisher. Surfactant Biodegradation (Surfactant Science Series): Swisher, R.D.: 9780824716417: Amazon.com: Books. Marcel Dekker, Inc.; 1970.
- D S, W D, K D, E H, AM C. An alpha-proteobacterium converts linear alkylbenzenesulfonate surfactants into sulfophenylcarboxylates and linear alkyldiphenyletherdisulfonate surfactants into sulfodiphenylethercarboxylates. Appl Environ Microbiol. 2000 May;66(5):1911–6.
- Barz G, Gordalla B, Vega I, Lewis J. ISO ISO 7875-1:1996 -Water quality — Determination of surfactants — Part 1: Determination of anionic surfactants by measurement of the methylene blue index (MBAS). 2nd ed. 1996. 1–9 p.
- Shukor MY, Husin WSW, Rahman MFA, Shamaan NA, Syed MA. Isolation and characterization of an SDS-degrading Klebsiella oxytoca - PubMed. J Environ Biol. 2009;30(1).
- Syed M, Mahamood M, Shukor M, Shamaan NA. Isolation and Characterization of SDS-degrading Pseudomonas aeruginosa sp. strain D1. In 2010.
- Chaturvedi V, Kumar A. Diversity of culturable sodium dodecyl sulfate (SDS) degrading bacteria isolated from detergent contaminated ponds situated in Varanasi city, India. Int Biodeterior Biodegrad. 2011 Oct 1;65(7):961–71.
- Chaturvedi V, Kumar A. Presence of SDS-degrading enzyme, alkyl sulfatase (SdsA1) is specific to different strains of Pseudomonas aeruginosa. Process Biochem. 2013 Apr 1;48(4):688–93.
- Rahman Mf, Rusnam M, Masdor Na, Lee Ch, Shukor Ms, Roslan Mah, et al. Molybdate-reducing and SDS-degrading Enterobacter sp. Strain Neni-13. Nova Biotechnol Chim. 2016 Dec 1;15(2):166-181-166–81.
- Furmanczyk EM, Lipinski L, Dziembowski A, Sobczak A. Genomic and Functional Characterization of Environmental Strains of SDS-Degrading Pseudomonas spp., Providing a Source of New Sulfatases. Front Microbiol. 2018 Aug 17;0(AUG):1795.
- Chu W. [Isolation and characterization of a sodium dodecyl benzene sulfonate degrading bacterial strain] - PubMed. Acta Microbiol Sin. 2006;46(6):988–93.
- 58. Abboud MM, Khleifat KM, Batarsch M, Tarawneh KA, Al-Mustafa A, Al-Madadhah M. Different optimization conditions required for enhancing the biodegradation of linear alkylbenzosulfonate and sodium dodecyl sulfate surfactants by

novel consortium of Acinetobacter calcoaceticus and Pantoea agglomerans. Enzyme Microb Technol. 2007 Sep 3;41(4):432–9.

- Brunner PH, Capri S, Marcomini A, Giger W. Occurrence and behavior of linear alkylbenzenesulfonates, nonylphenol, nonylphenol mono- and nonylphenol diethoxylates in sewage and sewage sludge treatment. Water Res. 1988;22(12):1465–72.
- Lung W-S, Franco AC, Rapaport RA. Predicting concentrations of consumer product chemicals in estuaries. Environ Toxicol Chem. 1990 Sep 1;9(9):1127–36.
- Trehy ML, Gledhill WE, Mieure JP, Adamove JE, Nielsen AM, Perkins HO, et al. Environmental monitoring for linear alkylbenzene sulfonates, dialkyltetralin sulfonates and their biodegradation intermediates. Environ Toxicol Chem. 1996 Mar 1;15(3):233–40.
- 62. Hashim MA, Kulandai J, Hassan RS. Biodegradability of branched alkylbenzene sulphonates. J Chem Technol Biotechnol. 1992 Jan 1;54(3):207–14.
- Perales JA, Manzano MA, Sales D, Quiroga JM. Linear Alkylbenzene Sulphonates: Biodegradability and Isomeric Composition. Bull Environ Contam Toxicol 1999 631. 1999;63(1):94–100.
- Jiménez L, Breen A, Thomas N, Federle TW, Sayler GS. Mineralization of Linear Alkylbenzene Sulfonate by a Four-Member Aerobic Bacterial Consortium. Appl Environ Microbiol. 1991 May;57(5):1566.
- Balson T, Felix MSB. Biodegradability of non-ionic surfactants. In: Karsa DR, Porter MR, editors. Biodegradability of Surfactants. Dordrecht: Springer Netherlands; 1995. p. 204–30.